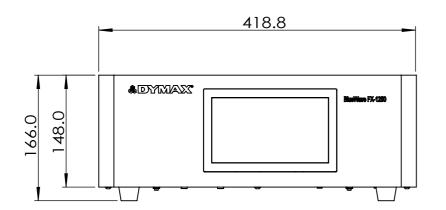
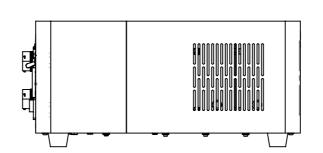
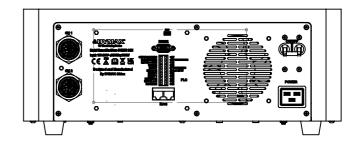

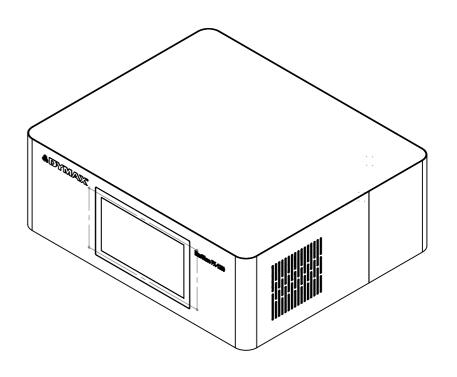
version	description	issued by	date
1	initial	Kyo Zhao	











## NOTES:

- THE PARTS ARE NOT ALLOWED TO BUMP, SCRATCH OR RUSTDURING ASSEMBLY. THE FASTENERS SHOULD BE TIGHTENED ACCRODING TO THE SPECIFIED TORQUE.
- INSPECT AND REMOVE SHARP ANGLES, BURRS AND FOREIGN MATTERAL FROM PARTS BEFORE ASSEMBLY

## PROPRIETARY AND CONFIDENTIAL

INFORMATION IN THIS DOCUMENT IS CONFIDENTIAL INFORMATION IN THIS DOCUMENT IS CONFIDENTIA AND PROPRIETARY TO DYMAX CORPORATION. COPYING, REPRODUCING OR THE USE OF THIS INFORMATION FOR ANY PURPOSE OTHER THAN TO PERFORM WORK FOR DYMAX CORPORATION WITHOUT THE EXPRESSED WRITTEN PERMISSION OF DYMAX CORPORATION, IS PROHIBITED AND UNLAWFUL.

1							
ITEM PN		N	NAME		UNIT	NOTE	
TOLERANCES UNLESS OTHERWISE SPECIFIED		DRAWN <b>Kyo</b>	DATE 2021/12/6		<b>永</b> D	YMA	₩ <sup>®</sup>
DIMENS FRACTIONA	SIONS ARE IN INCHES L ± 1/32	CHECKED	DATE	TITLE:			
	DECIMAL XX±.01 E DECIMAL XXX±.005	MANUFACTURI	NG DATE	- 1111		50 Controller 2	2CH OVER SIZ
ANGULAR:	±1°	Q.A. DATE					
	OVE ALL BURRS &			SIZE	DWG. NO.	•	REV
	K SHARP EDGES R. OR CHAMFER	SCALE: 1:5	SHEET 1 OF 1	<b>A3</b>		88804	1