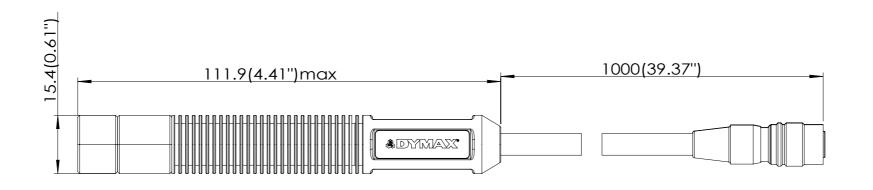
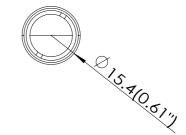
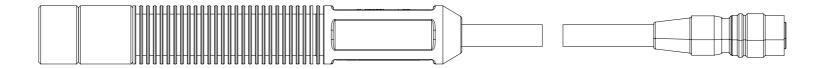
version	description	issued by	date
A1	initial	Kyo Zhao	







## NOTES:

- THE PARTS ARE NOT ALLOWED TO BUMP, SCRATCH OR RUSTDURING ASSEMBLY.
- THE FASTENERS SHOULD BE TIGHTENED ACCRODING TO THE SPECIFIED TORQUE.
- INSPECT AND REMOVE SHARP ANGLES, BURRS AND FOREIGN MATTERAL FROM PARTS 3. BEFORE ASSEMBLY

## UNIT ITEM PN NAME QTY NOTE DRAWN DATE TOLERANCES UNLESS **BOYMAX**® Kyo 2021/10/26 OTHERWISE SPECIFIED CHECKED DATE DIMENSIONS ARE IN INCHES FRACTIONAL ± 1/32 ONE PLACE DECIMAL TITLE: X±.03 MANUFACTURING DATE TWO PLACE DECIMAL XX±.01 QX4 V2. 0 WAND THREE PLACE DECIMAL XXX±.005 ANGULAR: ±1° DATE SIZE DWG. NO. REV REMOVE ALL BURRS & BREAK SHARP EDGES .1 - .3 R. OR CHAMFER

**A**1

SCALE: 1:2 SHEET 1 OF 1 A3

## PROPRIETARY AND CONFIDENTIAL

INFORMATION IN THIS DOCUMENT IS CONFIDENTIAL AND PROPRIETARY TO DYMAX CORPORATION. COPYING, REPRODUCING OR THE USE OF THIS INFORMATION FOR ANY PURPOSE OTHER THAN TO PERFORM WORK FOR DYMAX CORPORATION WITHOUT THE EXPRESSED WRITTEN PERMISSION OF DYMAX CORPORATION, IS PROHIBITED AND UNLAWFUL.