

BlueWave[®] AX-550 V2.0 LED Flood-Curing System All-in-One, High-Intensity System for Quiet,

Efficient LED Curing

The BlueWave® AX-550 V2.0 is a high intensity flood LED-curing system that combines a controller, emitter, and power supply into a compact, all-inone design. For the user who needs to flood cure a large area, with a small installation footprint, the BlueWave AX-550 V2.0 provides a 5" x 5" (125 mm x 125 mm) curing area in an unobtrusive package with quiet, efficient operation. The tight design eliminates the need for a large, traditional–style controller, making it easily integrated into Dymax UVCS conveyor systems or larger automated systems. The new controller design features an easy-to-navigate user interface with pushbutton controls. It can be activated, controlled, and remotely monitored by PLC, and also store recipes and parameters for repeatable processes. The emitters are detachable, and the system is field-upgradable by customers so they can switch to another wavelength or upgrade to a more powerful emitter as improved LED dies become available without changing the controller. Units can also be password protected to limit access to only authorized users and protect process parameters

The BlueWave AX-550 V2.0 thrives on the versatility of its design. It can be paired with a light shield and other accessories for use as a bench-top floodcuring system, mounted on a Dymax UVCS conveyor system or integrated into more complex machines. Our UVCS conveyors are designed for fast curing of adhesives, coatings, and inks that react in the UVA and/or visible spectral ranges. The conveyors can be outfitted with any wavelength of BlueWave AX-550 V2.0 LED flood lamps and can accommodate up to four emitters.

• Three wavelength emitters available - 365, 385, & 405 nm

SDYMAX

Bluellave AX-550

VisiCure

- Simple, easy to navigate controls
- PLC activation and control
- Can be used in a benchtop configuration, mounted on a UVCS conveyor system, or integrated onto larger automated systems
- Mounting provisions for stability and easy machine installation
- Field upgradable emitters
- LED curing technology no warm-up period, cooler curing environments, and many other advantages
- Standard recipe storage for program recall

System Features & Benefits

Field Upgradable Emitters

- Enable quick change out of emitters for optimization of applicationspecific frequency emissions without the need to purchase additional controllers or return or upgrade the entire unit
- Existing units can be quickly upgraded as new emitter frequency and higher power level models become available
- Provide flexibility to meet changing application requirements

Standard SD Card Access Port


- User firmware upgrades can be completed without the need to return the units
- Allows for quick upgrade to latest performance parameters and firmware

Improved User Interface with Rotary Push-Button Control

- Simple, easy-to-navigate controls
- Provides system status and troubleshooting
- Intuitive, menu-driven programming and operation







Compatible Materials & Applications

The BlueWave® AX-550 V2.0 sis ideally suited for a number of applications in the medical, consumer electronics, automotive, aerospace and defense, optical, and appliance industries. The chart below displays some of the materials commonly used in those industries and where the BlueWave® AX-550 V2.0 can be considered as a curing system.

Materials		
Adhesives		Medical device (catheter, needles, tube set, facemask) assembly; glass bonding (stem- ware, furniture, etc.); automotive headlamp assemblies; camera module assemblies; appliance assembly; speaker assembly; optical display bonding
Conformal Coatings		Printed circuit board protection in aerospace avionics, automobiles, appliances, and consumer electronics; camera module assembly; electric vehicle battery management systems
Potting Compounds		Tamper proofing; potting electrical connectors, switches, and sensors; cable potting; medical potting*
Maskants	0	Surface protection for turbine blades and rotorcraft components during processing; protection for surfaces during metal finishing processes; protection of orthopaedic parts during processing; protection of PCB components for consumer electronics, automotive electronics, avionics, and medical electronics; protection for surfaces during metal finishing processes*
Encapsulants	276°	Chip encapsulation on PCBs used in automobiles, plane and helicopter control panels, consumer electronics, appliance, and medical diagnostic equipment*
Ruggedization Materials		Flex circuit reinforcement; wire tacking; ball grid array (BGA) ruggedization; Videos graph- ics arrays (VGA) ruggedization; shock absorption; underfill alternative*

* Materials cured with BlueWave® AX-550 to be evaluated in customer application to their performance requirements.

System Specifications

Property	Specification				
Emitter	RediCure®	PrimeCure®	VisiCure®		
Output Frequency	365 nm	385 nm	405 nm		
Intensity Output*	650 mW/cm ²	800 mW/cm ²	800 mW/cm ²		
Curing Area	5" x 5" (125 mm x 125 mm)				
Power Requirements	100-240 V≈ 10 Amps, 50-60 Hz				
Cooling	Air cooled				
Dimensions (H x W X D)	6.54" x 11.41" x 6.75" (166 mm x 290 mm x 171 mm)				
Weight	14.1 lbs. (6.4 kg)				
Unit Warranty	1 year from purchase date				
Operating Environment	10 to 40°C (50°F to 104°F) 0-65% relative humidity, non-condensing 2000-meter max. altitude				
Shipping and Storage Conditions	Temperature: -20°C to +50°C Humidity 10-80% RH, non-condensing Ship via standard ground, ocean or air	freight.			

•

* Measured using a Dymax ACCU-CAL[™] 50-LED radiometer in flood mode at 25-mm working distance.




Figure 1. BlueWave® AX-550 V2.0 Dimensions

Emitter Performance

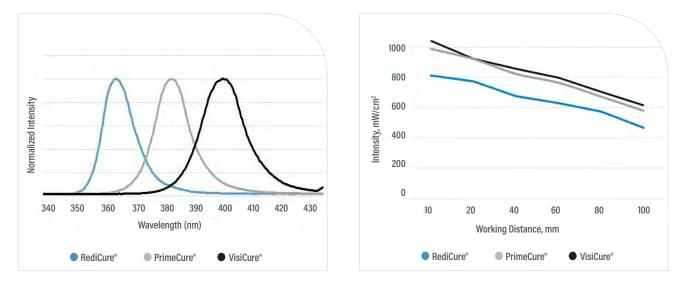
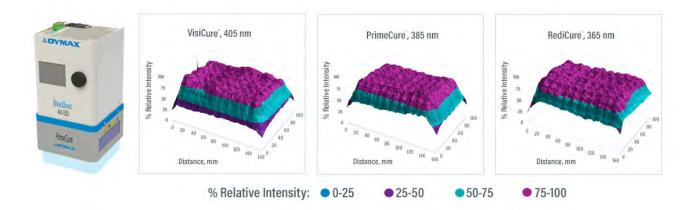


Figure 2. BlueWave® AX-550 V2.0 Emitter Spectral Output Chart

Figure 3. BlueWave® AX-550 V2.0 Emitter Relative Intensity vs. Distance

Figure 4. Uniformity/Intensity, 100% Intensity, 25-mm Working Distance

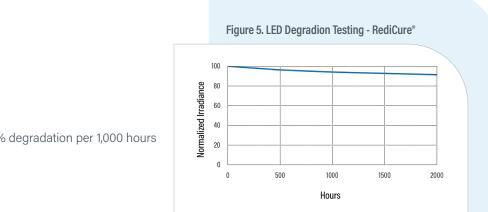


NOTE: Curing area data taken using Fuji UV Light Distribution Mapping System. Output intensity normalized using a Dymax ACCU-CAL[™] 50-LED Radiometer.

Degradation/Life Testing

LED curing systems use high intensity LEDs which do not require regular replacement, unlike broad spectrum lamps. At Dymax, we provide high quality, reliable LEDs, which experience minimal degradation over long periods of use. Long-term life testing of BlueWave AX-550 V2.0 systems was conducted for 5,000 continuous hours at 100% intensity.

Our high intensity emitters can often lengthen their lifetime by running at intensities below 100%. To extend lifetime even further, LEDs can be turned on and off instantly, with no warm-up period. Contact Dymax Application Engineering for additional details on setting up an LED curing process for maximum throughput and LED die life.



RediCure[®] (365 nm) Emitters

PrimeCure® (385 nm) Emitters

• 100% Intensity resulted in a 4.3% degradation per 1,000 hours

• 100% Intensity resulted in a 1.65% degradation per 1,000 hours



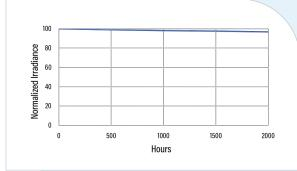
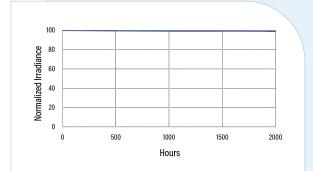


Figure 7. LED Degration Testing - VisiCure®



VisiCure® (405 nm) Emitters

• 100% Intensity resulted in a 0.6% degradation per 1,000 hours


Note: Testing conducted at 70°F +/-3°F and 30% +/-10% Relative Humidity

Ordering Information

A complete BlueWave® AX-550 V2.0 system features a combined controller and emitter. The system is available in 365, 385, and 405 nm wavelengths. Accessories noted later in this bulletin can be added for specific applications. The units are warrantied against defects in material and workmanship for one year from the date of purchase.

	North American Power Cord	Asian Power Cord (Type G)	No Power Cord*			
Systems						
BlueWave® AX-550 V2.0 RediCure® (365 nm)	60875	60876	60877			
BlueWave® AX-550 V2.0 PrimeCure® (385 nm)	60878	60879	60880			
BlueWave® AX-550 V2.0 VisiCure® (405 nm)	60881	60882	60883			
Accessories						
Light Shield 360° shielding. Swing-up door and slide-out shelf. Not	60419					
3-Sided Acrylic Shield	41395					
Mounting Stand with Acrylic Back Shield Includes mounting carriage PN 60036	43410					
Mounting Carriage For use with mounting stand PN 41268	60036					
ACCU-CAL® 50-LED Radiometer Kit Note: The intensity of the BlueWave® AX-550 can be m	40505					

*For European customers, the appropriate power cord will be added.



Light Shield



3-Sided Acrylic Shield



ACCU-CAL 50-LED Radiometer Kit



Mounting Stand with Acrylic Back Shield



.....

Americas USA | +1.860.482.1010 | info@dymax.com

Europe Germany | +49 611.962.7900 | info_de@dymax.com Ireland | +353 21.237.3016 | info_ie@dymax.com

Asia

Singapore | +65.67522887 | info_ap@dymax.com Shanghai | +86.21.37285759 | dymaxasia@dymax.com Shenzhen | +86.755.83485759 | dymaxasia@dymax.com Hong Kong | +852.2460.7038 | dymaxasia@dymax.com Korea | +82.31.608.3434 | info_kr@dymax.com

©2021 Dymax Corporation. All rights reserved. All trademarks in this guide, except where noted, are the property of, or used under license by, Dymax Corporation, U.S.A.

Technical data provided is of a general nature and is based on laboratory test conditions. Dymax does not warrant the data contained in this bulletin. Any warranty applicable to the product, its application and use, is strictly limited to that contained in Dymax's standard Conditions of Sale. Dymax does not assume responsibility for test or performance results obtained by users. It is the user's responsibility to determine the suitability for the product application and purposes and the suitability for use in the user's intended manufacturing apparatus and methods. The user should adopt such precautions and use guidelines as may be reasonably advisable or necessary for the protection of property and persons. Nothing in this bulletin shall act as a representation that the product use or application will not infringe a patent owned by someone other than Dymax or act as a grant of license under any Dymax Corporation Patent. Dymax recommends that each user adequately test its proposed use and application before actual repetitive use, using the data contained in this bulletin as a general guide. PB065DA 3/5/2021