

# Model 775 Dispensing Systems

User Guide



# Contents

Safety	2
Using Safe Operating Pressures	3
Configuration Overview	4
Key System Connections	5
Dispensing Tips	6
System Configurations	7
A - Systems Using a Cartridge Retainer	8
B - Systems Using a Bottle Drop-In Tank	9
C - Systems Using a 10-Gallon Pressure Tank	13

## Safety

#### **Using Safe Operating Pressures**

Pressurizing the components in the dispensing system beyond the maximum recommended pressure can result in the rupturing of components and serious personal injury. To minimize the risk of rupturing components and injury, do not exceed the maximum operating pressure of the components in your fluid dispensing system.

#### **Operating Specifications**

- Recommended compressed air supply pressure to air filter/regulator = 60 to 80 psi (4.1 to 5.5 bar)
- Recommended pressure setting at air filter/regulator = 75 psi (5.2 bar)
- Maximum pressure setting at air filter/regulator = 100 psi (6.9 bar)
- Power required = 110V power receptacle (customer supplied)

# **Configuration Overview**







1

### Controls

Dymax valves and digital controller provide precise and consistent actuation.

- Pneumatic function
- Footswitch, manual, or PLC controlled
- Easy to operate
- Manual or timed dispense mode

2

# Dispensing Valve & Accessories

Dymax dispensing valves for handheld and bench-top applications deliver precision solutions for lowto high-viscosity materials. Various style tips and accessories are also available. 3

#### Reservoirs

Dymax carries a variety of material reservoirs to accommodate most dispensing applications.

- Range of volumes from 6 oz. cartridges to 10-gallon pressure tanks
- Easy change-over and control

# **Key System Connections**

NOTE: Figures 1-4 apply to all systems.

Figure 1. Valve Air & Material Connections

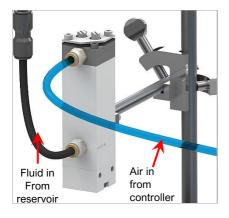
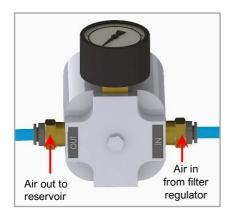



Figure 2.
Controller Connections, Rear Panel



**Figure 3.** High-Precision Regulator Connections



**Figure 4.** Filter Regulator



# **Dispensing Tips**

A variety of both needle and taper dispense tips in various lengths, gauges, and shapes are available from Dymax. Tip selection is critical when precision is required and the length, shape, and size of the tip used will define the shape of the fluid deposit and the performance of your dispense system.

The following tips are included with this system, and are recommended for use with the Model 485 dispensing valve. Either tip kit can be used depending on the exact viscosity and application.

P3423 Dispensing Tip Kit for Medium- to High-Viscosity Materials (>500 cP)

Part #	Color	Description	
P3169	Amber	15 GA Needle Tip	
P3170	Green	18 GA Needle Tip	
P3232	Green	18 GA Tapered Tip	
P3247	Red	25 GA Tapered Tip	

Additional kits are available (sold separately) for a range of applications using lower viscosity materials.








For assistance in optimal tip selection, contact Dymax Application Engineering. Visit <a href="https://www.dymax.com">www.dymax.com</a> to see Dymax's dispensing tip selection.

# **System Configurations**



Systems Using a Cartridge Retainer (p. 8-9)



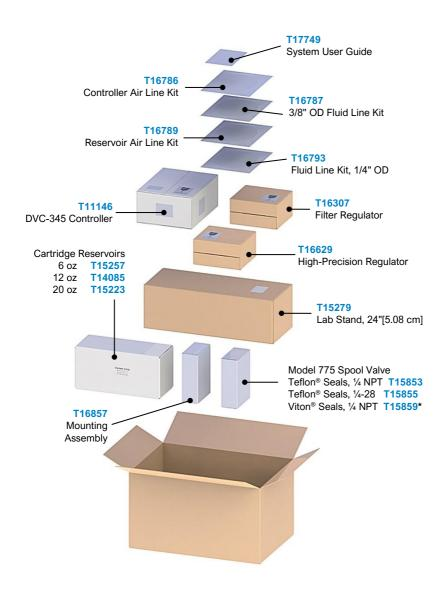
Systems Using a Bottle Drop-In Tank (p. 10-12)



Systems Using a 10-Gallon Pressure Tank (p. 13-15)

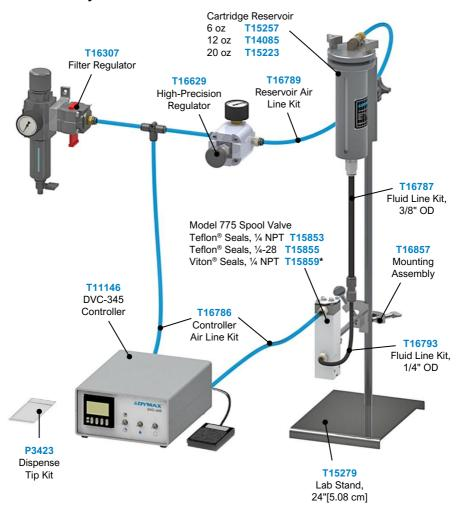
#### A - Systems Using a Cartridge Retainer

#### **Packaged Components**



\*Viton® seals are not compatible with UV-curable adhesives

#### **Assembled System**

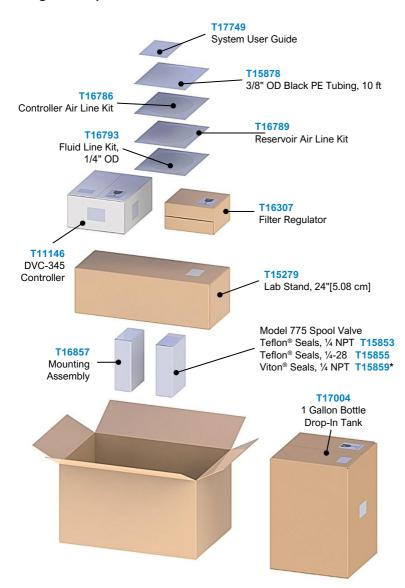


User Supplied Items	Spare Parts
60-80 psi air supply, ¼ NPT male fitting 110V power receptacle	1/4" male to 1/4" quick-disconnect fitting

<sup>\*</sup>Viton® seals are not compatible with UV-curable adhesives

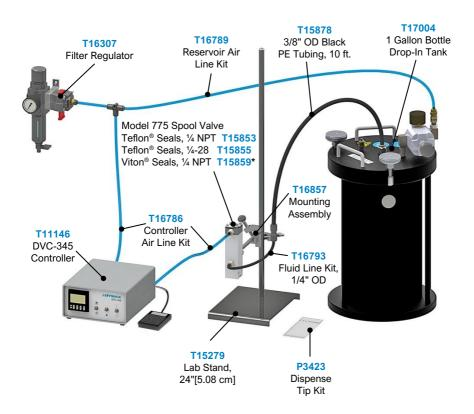
#### B - Systems Using a Bottle Drop-In Tank

#### **Packaged Components**



<sup>\*</sup>Viton® seals are not compatible with UV-curable adhesives

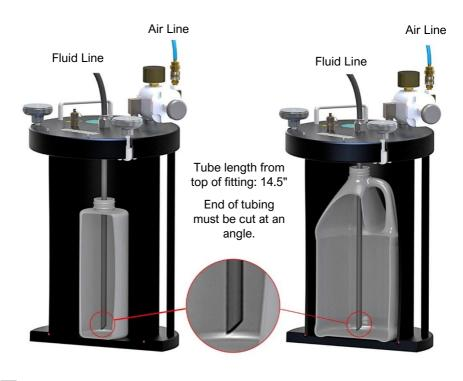
#### **Assembled System**



Spare Parts
1/4" male to 1/4" quick-disconnect fitting

<sup>\*</sup>Viton® seals are not compatible with UV-curable adhesives

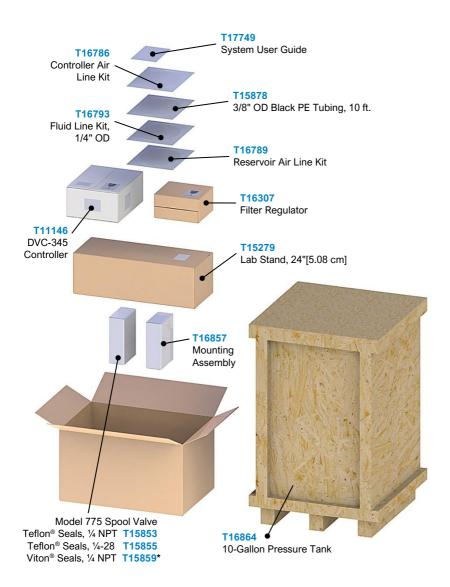
#### Installing the Fluid Line to the Reservoir



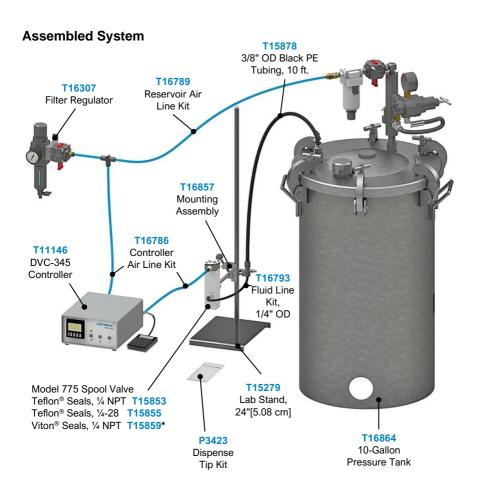
1-Liter Bottle 1-Gallon

#### C - Systems Using a 10-Gallon Pressure Tank

#### **Packaged Components**



<sup>\*</sup>Viton® seals are not compatible with UV-curable adhesives



User Supplied Items	Spare Parts
60-80 psi air supply, ¼ NPT male fitting	1/4" male to 1/4" quick-disconnect
110V power receptacle	fitting

<sup>\*</sup>Viton® seals are not compatible with UV-curable adhesives

#### Installing the Fluid Line to the Reservoir



Tube to be flush with the bottom of the lid tube

15-Liter Pail



Americas

USA | +1.860.482.1010 | info@dymax.com

Germany | +49 611.962.7900 | info de@dymax.com Ireland | +353 21.237.3016 | info\_ie@dymax.com

Singapore | +65.67522887 | info\_ap@dymax.com Shanghai | +86.21.37285759 | dymaxasia@dymax.com Shenzhen | +86.755.83485759 | dymaxasia@dymax.com Hong Kong | +852.2460.7038 | dymaxasia@dymax.com Korea | +82.31.608.3434 | info\_kr@dymax.com

© 2013-2014 Dymax Corporation. All rights reserved. All trademarks in this guide, except where noted, are the property of, or used under license by Dymax Corporation, U.S.A. Viton and Teflon are registered trademarks of DuPont.

The data contained in this bulletin is of a general nature and is based on laboratory test conditions. Dymax Europe GmbH does not warrant the data contained in this bulletin. Any warranty applicable to products, its application and use is strictly limited to that contained in Dymax Europe GmbH's General Terms and Conditions of Sale published on our website. Dymax Europe GmbH does not assume any responsibility for test or performance results obtained by users. It is the user's responsibility to determine the suitability for the product application and purposes and the suitability for use in the user's intended manufacturing apparatus and methods. The user should adopt such precautions and use guidelines as may be reasonably adopt such precautions and use guidelines as may be reasonably advisable or necessary for the product use and use adoption of the product use and user and recommends that each user adequately test its proposed use and application of the products before actual repetitive use, using the data contained in this bulletin as a general quide. MAN062EU T17749 1/7/2014